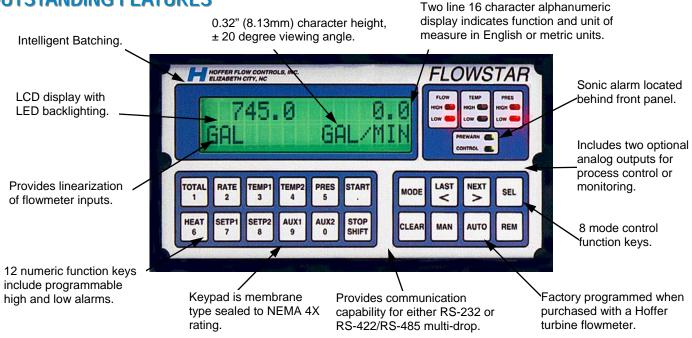


Model 2007 Volumetric or Mass Batch Totalizer/ Rate Indicator

for Liquids

OUTSTANDING FEATURES



GENERAL DESCRIPTION

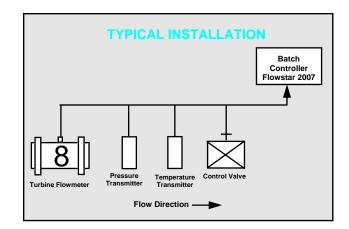
The Model 2007 is a microprocessor based batch controller that provides local display of flow rate, accumulated total and batch total. This unit also transmits flow data for control capability. Standard outputs include analog, RS-232, RS-422, RS-485 and conditioned pulse outputs. Optional temperature and pressure compensation is available for mass flow batching. This unit is part of a cost effective family of flow products designed to accept inputs from pulse producing flowmeters.

The FLOWSTAR[™] series offers software packages to support the following functions:

- Model 2000 Volumetric Flow Rate Indicator/Totalizer for Liquids and Gases
- Model 2005 Temperature/Pressure Compensated Mass Flow Computer for Liquids
- Model 2007 Temperature/Pressure Compensated Mass/Volumetric Batch Controller for Liquids with Intelligent Batching

The unit is factory programmed to display in either English or Metric units when purchased with a Hoffer turbine flowmeter. This feature should save the user numerous hours of set up time that is associated with other microprocessor based units available in the marketplace. Programming is done through the front panel keyboard, as well as through the two way RS-232 or RS-422/RS-485 multi-drop communications port.

The FLOWSTAR[™] 2007 provides for a single flowmeter input with two stage intelligent batching. Intelligent batching adjusts the prewarn value automatically to compensate for any overrun created by the valve or pump shut off times.



■FLOWSTAR™ 2007 DATA SHEET

SPECIFICATIONS

Display	Two line 16 character alphanumeric. Type LCD with LED backlighting.
	(Counts per batch and scrolled accumulator 7 digit and 7 digit rate display). Character height 0.32" (8.13 mm). Supertwist ±20 degree viewing angle.
Analog Outputs	0 - 5 VDC Response Time: 1.5 seconds for 10 to 90%
(Select any combination of two)	0 - 10 VDC 4 - 20 mA Compliance Voltage: 7 Volts
Communication Port (Select one)	RS-232 RS-422/RS-485 (Half duplex)
Digital Outputs	Open Collector: type 2N6660 Max Count Speed: 125 counts/sec
(There can be a total of (4) outputs selected from the Digital Outputs, Preset Batch Features, and Alarms sections.)	Vmax 60 VDC, absolute maximum PW = 4 Milliseconds Imax 1.2 Amps DC, absolute maximum
	TTL/CMOS: Logic 1 = 5.0 VDC, Logic 0 = 0 VDC
	Dry Contact: 100 VDC / 130 VAC @ 0.5A
Pulse Inputs	Magnetic coil
	RF coil (Radio frequency coil or modulated carrier coil) Redi-Pulse Coil Magnetic or RF
	Dry Contact (Switch Closure)
Preset Batch	Dual Stage Preset (Open Collector or Solid State Relay)
Temperature and Pressure Compensation (Analog Input)	4 to 20 mA Input
Power Input	115 or 220 VAC, 50-60 Hz., ±10%
	10.5 to 24 VDC
Alarm Limits	Low alarm
	High alarm Combination high/low alarm
	Low Dry Contact
	High Dry Contact
	Combination High/Low Dry Contact
Linearization	20 points (For pulse input channel only).
24 Hour Real Time Clock	
Auxiliary Voltage Output	20 VDC @ 200 mA (max) unregulated on AC powered units. On DC powered units the voltage applied (10.5 to 24 VDC) will be the auxiliary voltage output supplied.
Password Protection	
Environmental	Operating 0 to +70 degrees C
	Storage -20 to +80 degrees C Humidity 10 to 90% non-condensing
Enclosure (panel mount)	1/2 DIN Standard, flame retardant, extruded aluminum
	Anodized with a black powder coating
	Approximate weight 4 lbs. (1.8 kg)
Optional Enclosure	NEMA 3, 4X, 12 (Fiberglass case suitable for wall mount or integral mounting on flow meter).

Capabilities and Related Products

In addition to the FLOWSTAR[™] Series of microprocessor based flow products, Hoffer manufactures a complete line of turbine flowmeters for cryogenic, liquid and gas service.

We also design and manufacture a full line of electronic packages ranging from signal conditioners/converters to comprehensive flow computers. Please request a copy of our "Engineering Guide" for a complete overview of our flowmeters. Our "Product Catalog CD-Rom" provides information on all products available including both our flowmeters and electronics.

Whether your requirement is for a portable, self-contained system, mobile mounted and powered system, or conventional instrumentation, Hoffer is the source.

FLOWSTAR[™] MODEL 2007 Volumetric or Mass Batch Totalizer / Flow Rate Indicator for Liquids

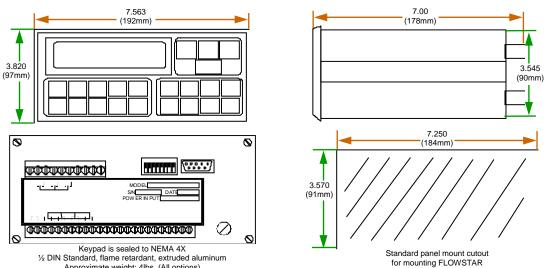
HOW TO ORDER: This unit is provided with a 7-digit LCD totalizer and 7-digit LCD rate indicator. Review the model number breakdown below and select one option in each category. Insert an (X) in any option not selected.

	and select one option in each category. Insert an (x) in any option not selected.
	MODEL 2007- A - () - (_) - (
Analog Ou	utput/Select Up to Two
(3)	0-5 VDC (Standard)
(D3) (4)	DUAL 0-5 VDC 0-10 VDC
(D4)	DUAL 0-10 VDC
(7) (D7)	4-20 mA DUAL 4-20 mA
D3/4)	ONE 0-5 VDC AND ONE 0-10 VDC
(D3/7)	ONE 0-5 VDC AND ONE 4-20 MA
(D4/7)	ONE 0-10 VDC AND ONE 4-20 MA
	cation Port/Select One
R2) R4)	RS-232 RS-422/RS-485 Half Duplex
. ,	igital Outputs/ Select Two / Includes Alarm Options
(1)	Open Collector (Standard)
(2)	TTL/CMOS
3)	Dry Contact
Single Cha	annel Only (See Nova-Flow for multiple channels)
1)	Single Channel
lowmeter	r Inputs
(M)	Magnetic Coil (Standard pulse)
MC3PA)	RF Coil
RPM) RPR)	Magnetic Redi-Pulse Coil RF Redi-Pulse Coil
DMX)	Magnetic Redi-Pulse I.S. Coil
DRX)	RF Redi-Pulse I.S. Coil
DC)	Dry Contact
Analog Inj	put & Temperature / Pressure Compen-
7)	4-20mA
2/7)	Dual 4-20mA- Required if both T & P required.
Temperatu	ure Compensation/Pressure Compensation/One Fluid
(T)	Temperature-Requires RTD with Transmitter
(TP) (UVC)	Temperature and Pressure-Requires RTD Viscosity Compensated (Table)
```	atch Features (Requires 2 of 4 digital pulse outputs)
(DSC)	Dual Stage Preset Shutdown, Open Collector
(DSR)	Dual Stage Preset Shutdown, Solid State 24-240 VAC @ 3 amps SPST N/O
Power Inp	
1) 2)	115 VAC 50/60 Hz 220 VAC 50/60 Hz
)	10.5 to 24 VDC (Insert actual voltage)
	For analog output 4 - 20mA & 0 - 10VDC, the DC voltage required is 18 - 24VDC.
Alarms	
HI/LO)	High/Low Open Collector (Requires 2 of 4 digital pulse outputs)
L) H)	Low Solid State 24-240 VAC @ 3 amps SPST N/O High Solid State 24-240 VAC @ 3 amps SPST N/O
H/L)	High/Low Solid State 24-240 VAC @ 3 amps SPST N/O (Requires 2 of 4 digital pulse outputs)
L3)	Low Dry Contact
H3)	High Dry Contact
H/L3)	Combination High/Low Dry Contact
Enclosure	
(P) (ND)	Panel Mount - Compliances: Keypad is sealed to NEMA 4X
(IND)	Flowstar mounted on door (sealed with keypad accessible) - Compliances: NEMA 3, 4X, 12 Fiberglass. Supplied standard with three entrance holes. If more or less are required, user must specify.
Annon	
	es / Options Mounted on flowmeter option (ND) only.
F) H)	Heaters for (ND) Enclosure only
MS)	Connectors for (ND) Enclosure, includes mating connectors
Special Fe	eatures
-	
(SP)	Any special features that are not covered in the model number, use a written description of the –SP.

* There can only be a total of (4) outputs selected from the Scaled Digital Outputs, Preset Batch Features, and Alarms sections.

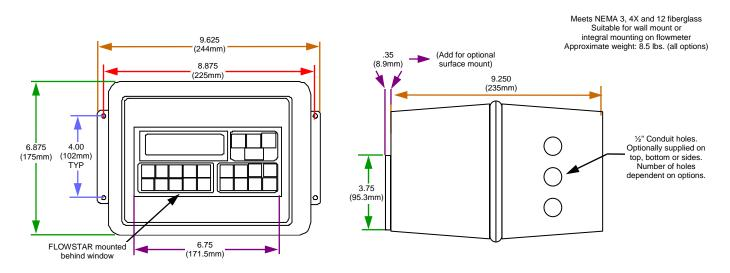
## **FLOWSTAR™ Enclosure Styles**

#### (P) Panel Mount, Standard



¹/₂ DIN Standard, flame retardant, extruded aluminum Approximate weight: 4lbs. (All options)

#### (N) NEMA Enclosure, Optional





The specifications contained herein are subject to change without notice and any user of said specifications contained mean are subject to change window note and any set of said specifications should verify from the manufacturer that the specification are currently in effect. Otherwise, the manufacturer assumes no responsibility for the use of specifications which may have been changed and are no longer in effect.

The quality system covering the design, manufacture and testing of our products is certified to International Standard ISO 9001.

